Installation, Operation and Maintenance Manual Deringer™

Indicator Flag

A WARNING



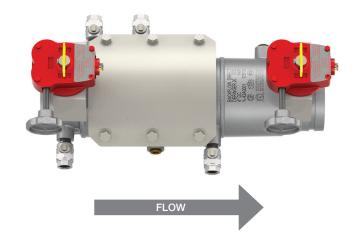
Read this manual BEFORE using this equipment.

Failure to read and follow all safety and use information can result in death, serious personal injury, property damage, or damage to the equipment.

Keep this manual for future reference.




You are required to consult the local building and plumbing codes prior to installation. If the information in this manual is not consistent with local building or plumbing codes, the local codes should be followed. Inquire with governing authorities for additional local requirements.




Indicator Flag Open Position

NOTE: Tightening the set screw will rotate the indicator flag stop counter clockwise. Loosening the set screw will rotate the indicator flag stop clockwise.

- It is important that the indicator flag on the shutoff valve is fully parallel to the flow of water to make sure the shutoff valve will properly open.
- To adjust the indicator flag to its proper open position loosen or tighten the set screw on the left side of the downstream side of the gear box.
- Using the handle adjust the indicator flag clockwise or counter clockwise to align the indicator flag parallel to the flow of water.
- 4. Once the indicator flag has been adjusted to fully open retighten the set screw.













Indicator Flag Shut Position


NOTE: Tightening the set screw will rotate the indicator flag stop counter clockwise. Loosening the set screw will rotate the indicator flag stop clockwise.


- 1. It is important that the indicator flag on the shutoff valve is fully perpendicular to the flow of water to make sure the shutoff valve will properly seal.
- 2. To adjust the indicator flag to its proper close position; loosen the set screw on the right, on the downstream side of the
- 3. Using the handle adjust the indicator flag clockwise or counter clockwise to align the indicator flag fully perpendicular to the flow of water.
- 4. Once the indicator flag has been adjusted to fully closed retighten the set screw.











Limited Warranty: Ames Fire & Waterworks (the "Company") warrants each product to be free from defects in material and workmanship under normal usage for a period of one year from the date

THE WARRANTY SET FORTH HEREIN IS GIVEN EXPRESSLY AND IS THE ONLY WARRANTY GIVEN BY THE COMPANY WITH RESPECT TO THE PRODUCT. THE COMPANY MAKES NO OTHER WARRANTY SET FORTH HEREIN IS GIVEN EXPRESSLY AND IS THE ONLY WARRANTY GIVEN BY THE COMPANY WITH RESPECT TO THE PRODUCT. THE COMPANY MAKES NO OTHER WARRANTIES, EXPRESS OR IMPLIED. THE COMPANY HEREBY SPECIFICALLY DISCLAIMS ALL OTHER WARRANTIES, EXPRESS OR IMPLIED, INCLUDING BUT NOT LIMITED TO THE IMPLIED WARRANTIES OF MERCHANTABILITY AND FITNESS FOR A PARTICULAR PURPOSE.

The remedy described in the first paragraph of this warranty shall constitute the sole and exclusive remedy for breach of warranty, and the Company shall not be responsible for any incidental, special or consequential damages, including without limitation, lost profits or the cost of repairing or replacing other property which is damaged if this product does not work properly, other costs resulting from labor charges, delays, vandalism, negligence, fouling caused by foreign material, damage from adverse water conditions, chemical, or any other circumstances over which the Company has no control. This warranty shall be invalidated by any abuse, misuse, misuse, misupplication, improper installation or improper maintenance or alteration of the product.

Some States do not allow limitations on how long an implied warranty lasts, and some States do not allow the exclusion or limitation of incidental or consequential damages. Therefore the above limitations may not apply to you. This Limited Warranty gives you specific legal rights, and you may have other rights that vary from State to State. You should consult applicable state laws to determine your rights. SO FAR AS IS CONSISTENT WITH APPLICABLE STATE LAW, ANY IMPLIED WARRANTIES THAT MAY NOT BE DISCLAIMED, INCLUDING THE IMPLIED WARRANTIES OF MERCHANTABILITY AND FITNESS FOR A PARTICULAR PURPOSE, ARE LIMITED IN DURATION TO ONE YEAR FROM THE DATE OF ORIGINAL SHIPMENT.



A WATTS Brand

USA: Backflow T: (978) 689-6066 • F: (978) 975-8350 • AmesFireWater.com

USA: Control Valves T: (713) 943-0688 • F: (713) 944-9445 • AmesFireWater.com

Canada: T: (888) 208-8927 • F: (888) 479-2887 • AmesFireWater.ca

Latin America: T: (55) 4122-0138 • AmesFireWater.com